

FLEXPOWER E4M / E4M1 / E4M2 / E4M3

MCLASS™ Power Enclosures 8 -16 Door Mercury Security™ 24"H X 20"W X 6.5"D





Part No.	Door Count	Description	Weight
E4M	up to 8 Doors	Enclosure with Mercury backplate	22 lbs
E4M1	up to 16 Doors	Enclosure with backplate & door mount	24 lbs
E4M2	up to 12 Doors	Door mount only (no main backplate)	20 lbs
E4M3	4 Door	4 DR configuration optimized wire mgmt	22 lbs

All E4x enclosures are 24H x 20W x 6.5D



Overview


MCLASS multi-purpose enclosures offer maximum flexibility, functionality and savings to access system designers. MCLASS enclosures are engineered to house FlexPower[®] power management boards alongside Mercury Security[™] access hardware in one compact, secure UL294 listed system.

To prevent damage to system electronics, the backplate separates from the enclosure for access hardware mounting in the shop while wiring is pulled to the enclosure at the job site. Once configured, the backplate can be remounted for final ties and checkout.

Features

- > Mounts LSP power and access hardware in a variety of combinations
- > Removable backplate simplifies job installation
- > Pre-engineered access mounting patterns saves installation time
 - Power and distribution boards are mounted and pre-wired
 - · Access boards mount on provided threaded standoffs
- > Mechanical upgrades
 - · Removable door with quick disconnect grounding strap
 - Lockset and tamper switch provided
 - 6.5" enclosure depth to accommodate battery area
 - 16 Gauge steel with textured black finish
 - · Multiple knockouts all four sides

Custom Backplate System



Flexible Mounting Pattern

The E4M aluminum backplate is removable and mounts Mercury access control panels and FlexPower modules in both single and dual voltage configurations.

FlexPower power supply(s) and distribution boards mount in pre-drilled locations. Mercury panel mounts on supplied threaded standoffs.

6.5" enclosure depth accommodates 8AH batteries.

LSP/Mercury Joint UL/CUL Listing


Any combination of listed LSP and Mercury controllers may be configured and retain UL/CUL system listing




E4Mx Mercury Mounting Guide

Access board Part Number	Panel Foot print	Max fit with Power	Max fit all Access	E4M Main Backplate	E4M1 option adds six more 6x8 on door
LP1501	5.5 x 3.6	10	12		
LP1502 / 4502	6 x 8	5	6	LSP	LSP
LP2500	6 x 5	5	6		
MR50	4.25 x 2.75	10	12		
MR51e	5.5 x 3.6	10	12		
MR52	6 x 8	5	6	E4M2 door option	E4M3 wire management
MR16in	6 x 8	5	6	six 6x8 on door / LSP in main	fits two 6x8 vertically
MR16out	6 x 8	5	6		
MUX-8	6 x 5	5	6		LSP
				LSP	

E4 MCLASS Backplate Pattern

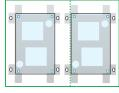








UNIVERSAL PATTERN all boards each slot



- (1) LP1502 / MR52
- (1) LP2500
- (2) LP1501 / Mr51E
- (2) MR50

Typical LSP module locations

STANDARD SYSTEMS

Single Voltage



Dual Voltage




NETWORKED AND POE

Network Managed

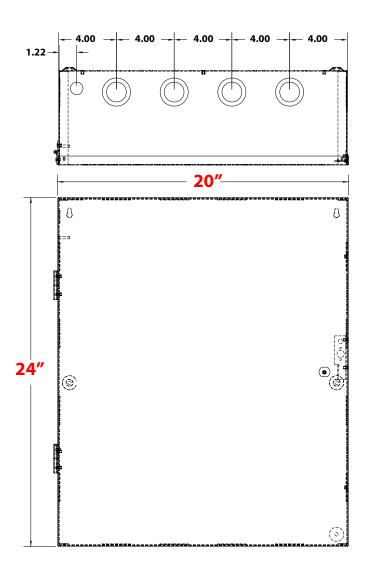


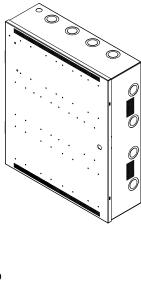
Power over Ethernet

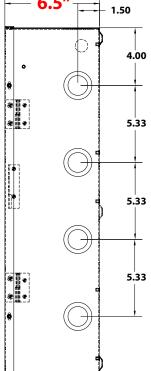


E4 Mechanical Specification

Enclosure Dimensions (H x W x D) 24.00" x 20.00" x 6.50" (61 x 51 x 16.5 cm)







lifesafetypower.com

(888) 577-2898 info1@lifesafetypower.com

Specifications subject to change without notice.

© 2022 LifeSafety Power. All rights reserved. LifeSafety Power and FlexPower are registered trademarks of LifeSafety Power. All other trademarks and copyrights are the property of their respective owners. P01-461A 07/22

LifeSafety Power LLC

10027 S. 51st Street, Suite 102 Phoenix, AZ 85044 USA

www.lifesafetypower.com

Phone (888) 577-2898 info1@lifesafetypower.com